

Overview

There are 3 different type of lab days:

<u>Instructional day</u>: Come in and be a sponge. The goal is to become familiar with the tools and techniques of that given day.

<u>Practice Practical/ Exam</u>: You're in groups. You have to assess and manage scenarios as a team. Once everyone is done, we'll take the multiple choice exam. Credit for the practice practical is given for participation. You will not be able to use your pt assessment skill sheets during these scenarios. 6 points based on effort per scenario will be awarded (18 points total). If a critical fail was hit on the scenario, then the group will receive 0 points. Once complete, the 50 multiple choice question exam will be given (100 points)

<u>Practical Day</u>: You'll be given three scenarios that were similar to the previous lab. Credit is based on performance.

Clinical Overview

Clinical and Ride Time

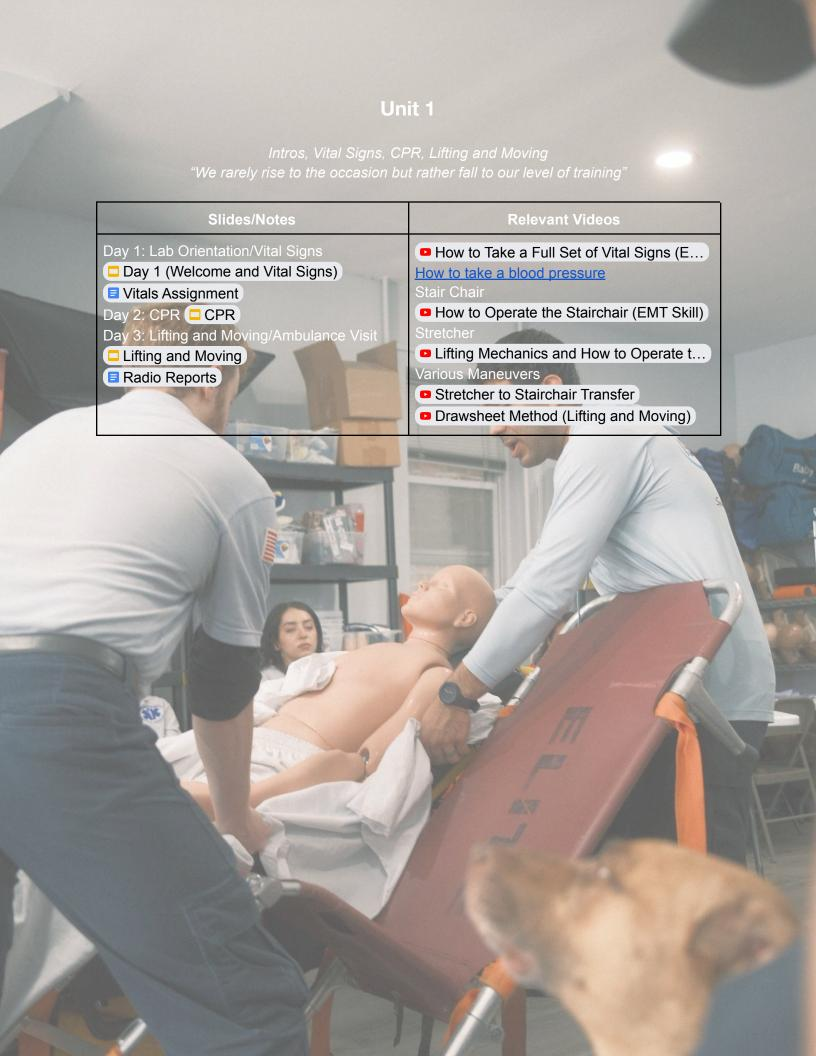
■ Clinical Site Notes

Clinical Documents Folder

Electronic PCR

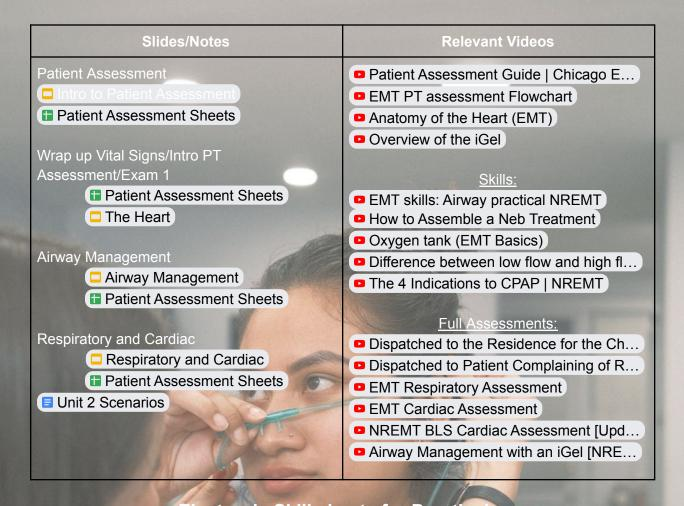
General tips to succeed in this course

- 1. Find a study buddy. At least one. Have weekly sheck ins with them. When you put yourself in the shoes of the proctor, you learn what we look for.
- 2. The key to minimizing anxiety during practical examples by simulating stress during practice. The easiest way to do that is by timing yourself. Most of our practical scenarios are completed within 12 minutes. "Performance parallels preparation" ~David Acosta Jr.
- 3. Stay on top of the material via MyBradylab and our Youtube Videos. It's not the difficulty of the material that stifles people, it's the *amount* of material that's overwhelming. Once you fall below an 80%, you're in a hole.
 - a. It is your job to climb out of that hole faster than we bury you.
- 4. Utilize MyBradylab pretest and posttest quizzes to expose yourself to as many similar questions as possible before the multiple choice exams in class. These do not count for credit. If you cannot explain why something is right, purposefully get it wrong so you're provided with an explanation
- 5. For scantrons, place a dot next to each question that was difficult
 - a. Go deeper: Place dots on top of each letter you were weighing as potentially correct. This will allow you to effectively review your exams upon their return
- 6. A list of mentors you can reach out to: Mentors for Chicago EMT Training



Unit 2

Airway Management, Intro to Patient Assessment, Respiratory, Cardiac "You are only as successful as your last successful act." Phil Jackson



Airway Management Skill sheet

Respiratory Medical Assessment Skill Sheet

Cardiac Medical Assessment Skill Sheet



Neurology, Abdominal Pain (GI, GU, OB, Gyn), Immunology "Don't be bitter, be better"

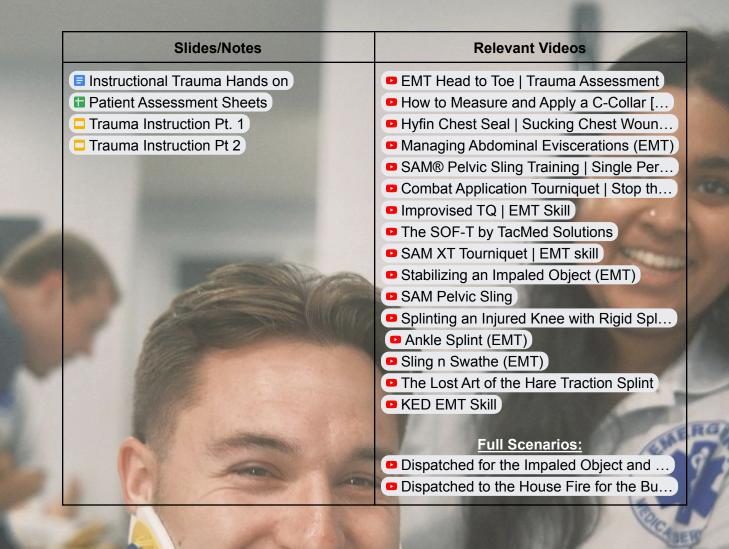
Slides/Notes	Relevant Videos
■ Unit 3 Instructional Part 1	Neurology and Toxicology
■ Unit 3 Scenarios	Stroke Assessment (EMT)
■ Patient Assessment Sheets	■ How to Check a Blood Sugar with a Glu
□ Neurology	■ Neurological Assessment ft. Opioid OD
□ Abdominal Pain and Immunology	Another Chance at Life ft. Narcan
	Immunology, Abdominal Pain, OB How to Assess for Anaphylaxis EMT Skills: Immunology Assessment EMT Skills: Abdominal Pain Assessment OB assessment, delivery, and abnorma

Electronic Medical Skill Sheets for Practicals

Neurological Assessment Skill Sheet
Abdominal Pain Assessment Skill Sheet
Immunology Assessment Skill Sheet

Unit 4

Trauma/Head to Toe Assessment/Splinting/Hemorrhage Control



Electronic Trauma Skill Sheets for Practicals

Trauma Assessment 2
Trauma Assessment 2
Trauma Assessment 3

Final Practical Review

"The job's not done"

- □ Final Practical Review
- Final Boss | EMT Scenario
- Burn Victim Involved in Car Fire and MVC | EMT Final Boss
- Dispatched to the Nightclub for the Altercation | EMT Final Boss
- You Are Dispatched For The Fall ft. Sarah and Rowanne
- Dispatched to the Fall at the Music Festival ft. Dawson [EMT Final Boss]

Final Exam (may flip with Final Practical depending on instructor staff availability)

- 100 multiple choice questions (200 points)
- Guest speakers from employers

Be prepared to submit your legal name and SSN

Final Practical

- Scenarios that include both medical and trauma concepts
- Examples:
 - MVC caused by a driver experiencing a seizure
 - ETOH patient that experienced a dog bite
 - Heat stroke patient that fell off roof
 - Respiratory distress after jumping out of burning building
 - Drowning victim that was bit by a shark
 - Stroke patient that fell down stairs
 - OB patient who was a victim of abuse
 - Behavioral patient in altercation
 - GSW victim with respiratory distress
 - Electrical burn patient while that fell off of a ladder
 - Respiratory distress and hemorrhaging from blast injuries

